

Instructions

Hi there! Let's have some fun with music notes today. Follow the activities below to explore and learn!

Activity 1: Draw the Notes

Draw the following music notes in the boxes provided. Use your imagination!

- Quarter Note
- Half Note
- Whole Note




Quarter Note

Half Note

Whole Note

Activity 2: Match the Sounds

Look at the pictures below and match them with their sound words!

-  - Guitar
-  - Saxophone
-  - Drum

1. Guitar - ()

2. Saxophone - ()

3. Drum - ()

Activity 3: Create Your Own Rhythm

Using the notes you drew earlier, create your own rhythm here:

Write your rhythm here!

Activity 4: Sing a Little

Choose your favorite song and sing a little part of it! Write the name of the song below:

Write your song name here!

Activity 5: Share Your Feelings

How does music make you feel? Draw a face that shows your feeling when you listen to music:

Draw your
face here!

Great job! You finished the worksheet. Now, have fun making music!